


HYBRID ENGINEERED FLOORING COLLECTION 2025





FLOORS FOR REAL LIFE

At Pergo we build strikingly beautiful, extremely hard-wearing floors. No shortcuts, no compromises, just the best in Scandinavian function, design and engineering. We invented laminate flooring and in fact, we've been innovating floors that have gone from strength to strength since the 1970's. Floors that are easy to install and maintain. And with one of the widest ranges around in wood, vinyl and hybrid flooring, you're sure to find the perfect one for you.

Come in and look around.

ODENSE L0363-06791 CLAY OAK



05

WHY PERGO HYBRID ENGINEERED FLOORS Our hybrid floors are easy to clean, simple to install and built to last. And come with a complete range of formats and styles to suit your home.

07

A SENSATION IN FLOORING With the look and feel of natural beauty, you wouldn't believe it's not wood.

80

FLOORS FOR A LIFETIME Our floors are crafted to endure – from the moment they're installed into your home, for a lifetime.

10

OUR COLLECTIONS What's your style? From rustic to elegant, there's a Pergo hybrid floor to enhance your home.

44

ACCESSORIES It is the little things that make big things happen. Complete the look and feel with Pergo accessories of your choice.

Every plank of a Pergo hybrid floor is covered with our patented TitanX[™] that protects your floor from scratches and wear throughout its lifetime. So it will take a beating, even if you're playing with toys, moving furnitures or dancing around.

WHY PERGO HYBRID ENGINEERED FLOORS?

Pergo hybrid floors are built with Scandinavian aesthetics and simplicity for people who love to be active. Scratch resistant and able to withstand wear and tear, they are the perfect floors to play on with the kids, dance to the beat, or just chill in a yoga pose. Our Pro hybrid floors are the perfect choice to life-proof your home. Use these floors on those hightraffic, hard wear areas like kitchens and hallways where there's lots of coming and going, playing or dropping things. It's that sense of beautiful, functional living you come to expect from Pergo. After all, we invented laminate flooring in the first place.



HIGH RESISTANCE TO SCRATCHES AND WEAR

Every plank is covered with our patented TitanX™ protection. This gives the floor high resistance to scratches and wear.



WATER RESISTANT* AND EASY TO CLEAN

All our hybrid floors have AquaSafe technology, which keeps your floor water resistant and simple to clean. The floors come with a wet warranty up to 15 years**.



NATURAL LOOK & FEEL All our hybrid floors are incredibly true to nature in their design and structure. Additionally, the floor will maintain its color and will not fade over time.



EASY TO INSTALL Just click into place with the glueless PerfectFold™ or Uniclic[®] click system.



PERFECT FINISH From faultless installation, to seamless finishing and worry-free maintenance of your beautiful new floor. Choose from the wide range of accessories.



UP TO LIFETIME WARRANTY** All Pergo hybrid floors come with an up to lifetime warranty, so that you can live life to the fullest, without worrying.

* Tested according to ISO 4760 (no leakage) and is not following EN13553 standards designed for welded resilient floor coverings.





RESISTANT TO SCRATCHES & WEAR

TITANXTM - TOUGH PER DEFAULT Every plank of a Pergo hybrid floor is covered with our patented TitanXTM technology, which means it has high resistance to wear and scratches.

This superior toplayer ensures those high traffic areas like kitchens, hallways and living rooms are well protected - and you can let kids do what they do. Be wild.

Read more about the build-up of a hybrid plank and our extra durable options, on page 56.



AQUASAFE

BECAUSE LIFE'S TOO SHORT TO WORRY ABOUT WATER All Pergo hybrid floors have AquaSafe, our in-house developed technology that creates a sealed, watertight* surface all the way down into the bevels, preventing water from penetrating the floor. It simply stands on the surface and you can easily wipe it away.



* Tested according to ISO 4760 (no leakage) and is not following EN13553 standards designed for welded resilient floor coverings.



NATURAL ON A WHOLE OTHER LEVEL

SENSATION FLOORS - SEE AND FEEL THE DIFFERENCE With Pergo Sensation hybrid engineered floors, you won't believe it's not real wood. It offers the look of nature with authentic shades and grains, combined with a deep tactile structure and a warm, matte finish.

- Deeper, more authentic structure
- Refined bevels with extra natural look
- Matte finish for a premium feel

Deep, authentic, and tactile structure, finished with a matte surface.

The wood pattern on the floor extends into the bevels, creating a smooth, harmonious look.



HOPEFULLY, WE WON'T SEE YOU AGAIN FOR A LIFETIME

It's not that we don't love or appreciate you, as we very much do. It's just that for greater sustainability, we all need to buy less and demand more of the products we use. Our floors are crafted to endure – from the moment they're installed into your home, for a lifetime.

BUY FOR A LIFETIME We are so confident in the durability of our floors that they come with a lifetime warranty^{*}. Which is good for both you and the environment.

CHOOSE ECO-CERTIFIED

All our hybrid floors are certified with the prestigious EU EcoLabel and Nordic Swan Ecolabel. Actually, we were the first ever to be awarded the latter for a floor – all the way back in 1995. JOIN OUR LOVE OF CARBON REDUCTION We make the core of our hybrid floor out of recovered wood.





WE USE RECOVERED NATURAL ELEMENTS

The HDF (High Density Fibreboard) in your breathtakingly beautiful Pergo hybrid floors are made from recovered wood. A product we get from sawmills, roadside maintenance, and similar sources. What would otherwise just be thrown away or incinerated. Which we find kind of ... not good. So, we use it, and you're walking on it.

TOUGH FLOORS FOR ROUGH PLAY

Pergo hybrid floors are designed for a lifetime of use – and are literally ready for whatever life, or the kids, throws at them. We make our floors tough and hardwearing for two reasons. First, we don't want you to have to worry about your floor keeping up with you and your family. Secondly, products with an extended lifespan have a reduced impact on our planet's resources.

LIFETIME WARRANTY*

As if the incredible durability of a Pergo floor wouldn't be enough – each floor also comes with a lifetime warranty. Yes, that's quite amazing. We want you to rest assured that your Pergo floor will stand by you, no matter what life brings. While also reducing our environmental footprint, as the floor's lifespan extends way beyond the ordinary. Directly contributing to less consumption paving the way to a more sustainable future.



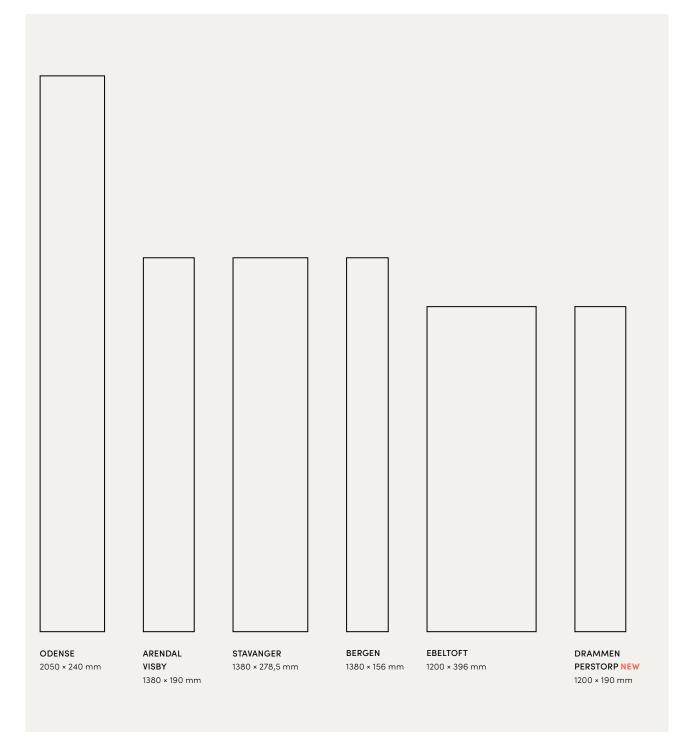
*Local exceptions may apply.

OUR COLLECTIONS

Scandinavian never goes out of style. The same goes for functional design.

Our complete range of Pergo hybrid engineered floor delivers just that. Whether you want the high-quality feel of Odense's long planks, the natural look of Arendal or the minimalistic infinite look of Perstorp, there's a floor to fill your every need.

And all of them are designed to be durable and have a completely watertight surface. These are the reasons why Pergo hybrid floors have become true representatives of Scandinavian functional design. So your kitchen, hallway, bedroom or living room is a pleasure to come home to. Always.





12 ODENSE Long, wide planks with deep realistic textures and a rich natural variety in the wood design.



Medium-sized planks featuring a rich and natural variety in the wood design.



22 VISBY Medium-sized planks with authentic finish.



26 STAVANGER Extra wide planks with rustic designs for an impressive look.



38 DRAMMEN Standard-sized planks with a discreet plank effect thanks to the optical bevel.



30 BERGEN Slim planks with a timeless design that bring elegance to the room.



34 EBELTOFT Modern, high-end hybrid floor with a 4-way bevel.





NATURE'S ENDLESS VARIATIONS WITH EXTRA LONG, WIDE PLANKS







ODENSE

The inspiration for our Odense hybrid collection is drawn from the stunning hills of the Danish island of Fyn, where nature offers a rich diversity and resilient characteristics. The collection creates a harmonious blend of timeless elegance and more rustic and contemporary styles.

Want that premium look you get from extra-long, extra-wide planks? Odense helps you create a vibrant and natural looking space, giving larger rooms a sense of grandeur whilst giving smaller spaces a sense of calmness. The Odense range looks and feels genuinely authentic and varied. Like nature itself



DESIGN MEETS DURABILITY

Like all Pergo floors, Odense is extremely durable, covered with both TitanX™ protection and AquaSafe technology so it looks its best for years to come.





The Folk design was created by hand and implemented with todays' advanced techniques, making this decor a true representative of modern craftmanship.

FOLK - A FLOOR WITH A SCANDINAVIAN STORY

Our Folk design takes inspiration from old Scandinavian folk art, by giving the traditional farmhouse style a contemporary twist. This decor is something different, a genuine eye-catcher, mixing old and new, traditional and modern, in a truly unique way. It creates a bold statement with its slightly worn look and makes for a perfect match in any room that desires that little extra focal point.

For the creative minded, it's possible to mix Folk with the Vibrant Oak design. This gives an even more unique yet coherent look in your home, as the two designs have a colour matched base.



GLACIER OAK

PRO L0263-06799

L0363-06799



CLAY OAK • PRO L0263-06791 • L0363-06791



OATMEAL OAK • PRO L0263-06792 • L0363-06792



PRO L0263-06793
 L0363-06793



CLOUDED OAK
PRO L0263-06794
L0363-06794



CLEAR OAK

PRO L0263-06795

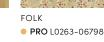
L0363-06795



VIBRANT OAK • PRO L0263-06796 • 0363-06796



SOLSTICE OAK • PRO L0263-06800 • L0363-06800



L0363-06798



DUSK OAK • PRO L0263-06797 • L0363-06797



RUSTIC CHARM • PRO L0263-06802 • L0363-06802



BEAUFORT OAK
PRO L0263-06801
L0363-06801



RUSTIC SMOKE • PRO L0263-06803 • L0363-06803



COLOUR MATCHING ACCESSORIES SEE PAGE 44







ODENSE

2050 × 240 × 9,5 MM | PREMIUM BEVEL* | 2,952 M²/PACK

The extra-long and extra-wide planks of Odense give your interior a truly premium look. It will visually enlarge your room and give a sense of calm. With its pronounced 4-way bevel and deeper, more natural textures, Odense was developed to bring the perfect balance to any room, modern as well as traditional ones. The colors of this collection consists of timeless and warm neutrals for a truly comforting home.

ARENDAL FLOORS BRING A NATURAL, CLASSIC LOOK TO YOUR HOME


ARENDAL L0339-04317 TASMANIAN OAK SKIRTING PGSK04317



ARENDAL

With their balanced planks, Arendal floors bring a classic look to any room, regardless of its size. The broad range of colours that the Arendal floor range offers, along with the high natural variety of the planks, ensures that everyone can find a natural looking floor to suit their home.

And with our AquaSafe technology the surface is watertight and easy to keep clean.



ARENDAL L0339-04297 ISLAND OAK PROFILE PGINCP04297



NORTH CAPE OAK • PRO L0239-04289 • L0339-04289



NORDIC SAND OAK • PRO L0239-04291 • L0339-04291



ISLAND OAK • PRO L0239-04297 • L0339-04297



MOORLAND OAK

PRO L0239-04305

L0339-04305



SKAGEN OAK • PRO L0239-04293 • L0339-04293



TUNDRA OAK • PRO L0239-04299 • L0339-04299



STOCKHOLM OAK • PRO L0239-04295 • L0339-04295



RIVERSIDE OAK • PRO L0239-04301 • L0339-04301



ESTATE OAK • PRO L0239-04313 • L0339-04313



REFINED WALNUT • PRO L0239-04319 • L0339-04319



BARNHOUSE OAK • PRO L0239-04307 • L0339-04307



TASMANIAN OAK

PRO L0239-04317
L0339-04317



VINTAGE GREY OAK • PRO L0239-04311 • L0339-04311



PRO L0239-04303
 L0339-04303



PRO L0239-04309
 L0339-04309



WEATHERED PINE • PRO L0239-04315 • L0339-04315



COLOUR MATCHING ACCESSORIES SEE PAGE 44







ARENDAL

1380 × 190 × 9 MM | PREMIUM BEVEL* | 1,573 M²/PACK

Arendal Sensation floors have a realistic wood-like look that is hard to tell from the real thing. The natural variations of Arendal floors is what sets this range apart.

The innovative AquaSafe technology makes the surface of the floors watertight and safe from water. And thanks to our TitanX[™] protective top layer, there is no need to worry about scratches and wear.

 * For more info about the bevels, see page 56



VISBY L0331-03374 COASTAL OAK SKIRTING SFPSKCLICKPAINT126



VISBY L0331-03374 COASTAL OAK

VISBY

With their Sensation technology, Visby floors give you that natural, authentic finish. The deep 4-way bevel enhances the classic wood floor look.

And with AquaSafe technology the surface is 100% watertight, all the way down into the bevels.



VISBY L0331-03373 BRUSHED WHITE PINE



• PRO L0231-03866

L0331-03866



BRUSHED WHITE PINE • PRO L0231-03373 • L0331-03373



L0331-03372




NEW ENGLAND OAK • PRO L0231-03369 • L0331-03369



COASTAL OAK • PRO L0231-03374 • L0331-03374



CITY OAK • PRO L0231-03868 • L0331-03868







PRO L0231-03869
 L0331-03869



WARM WALNUT • L0331-06437



INTENSE WALNUT L0331-06436



COLOUR MATCHING ACCESSORIES SEE PAGE 44







VISBY

URBAN GREY OAK

• PRO L0231-03368


L0331-03368

1380 × 190 × 8 MM | PREMIUM BEVEL* | 1,835 M²/PACK

Visby comes in 14 different decors to suit every style and taste. The pronounced 4-way bevel enhances the authentic look of the planks. The protective TitanX ™ top layer gives Visby floors great resistance to scratches and wear and AquaSafe makes the floors water resistant and worry-free.

With the PerfectFold™ click system, you can install your Visby floors quickly and easily.






STAVANGER

The wide planks of Stavanger floors visually enlarge a room, creating a natural and luxurious look. Stavanger's deep cracks and knots emphasize the rustic, naturalistic look of the plank.



STAVANGER L0345-04996 ABBEY OAK SKIRTING PGSK04996



STAVANGER L0345-04997 NORTHERN OAK



SEASALT OAK • PRO L0245-04998 • L0345-04998



PORT OAK • PRO L0245-05002 • L0345-05002



VITALETA OA • PRO L0245-04999 • L0345-04999



ATELIER OAK • PRO L0245-05006 • L0345-05006



VALLEY OAK
PRO L0245-04995
L0345-04995



WILDWOOD OAK • PRO L0245-05003 • L0345-05003



ABBEY OAK • PRO L0245-04996 • L0345-04996



NORTHERN OAK • PRO L0245-04997 • L0345-04997



BORGIO OAK • PRO L0245-05000 • L0345-05000



BLOSSOM OAK • PRO L0245-04994 • L0345-04994



MOUNTAIN CABIN OAK

PRO L0245-05005

L0345-05005



RIVER ROCK OAK • PRO L0245-05004 • L0345-05004



COLOUR MATCHING ACCESSORIES SEE PAGE 44



STAVANGER

1380 × 278.5 × 8 MM | PREMIUM BEVEL* | 2,306 M²/PACK

Our Stavanger floors will make a great impression in any room. Stavanger's 4-way bevel and it's natural textures makes it feel just like real wood. The TitanX[™] top layer protects the floor from scratches and wear and the innovative AquaSafe technology provides excellent water resistance. This makes water and spills so much less of a worry, even in the kitchen or hallway.







AQUASAFE: BECAUSE LIFE'S TOO SHORT TO WORRY ABOUT WATER. AquaSafe creates a sealed, 100% watertight surface all the way down into the bevels, preventing water from penetrating the floor. It simply stays on the surface and you can easily wipe it away.



BERGEN

Bergen is our most slim floor, with a narrow design that is suited to all rooms. Bergen brings elegance to your interior, whilst being tough and hard-wearing in frequently used spaces.



BERGEN L0346-05022 TROMSDALEN OAK SKIRTING PGSK05022



TROMSDALEN OAK • PRO L0246-05022 • L0346-05022



PIER OAK

PRO L0246-05010
L0346-05010



RAILWAY OAK

PRO L0246-05008
L0346-05008



COMFORT GREY OAK • PRO L0246-05007 • L0346-05007





• PRO L0246-05009

VIENNA OAK • PRO L0246-05011 • L0346-05011



RED CLAY TEAK

L0346-05021

PRO L0246-05021



PORTMAN WALNUT
PRO L0246-05012
L0346-05012



COLOUR MATCHING ACCESSORIES SEE PAGE 44





UNICLIC

BERGEN

1380 × 156 × 8 MM | PREMIUM BEVEL* | 1,722 M²/PACK

With Bergen floors you find a range of elegant designs that will bring a timeless look to your home. As these floors have a 100% watertight surface, they are suited for every space in your home. From bathroom to kitchen.

The protective TitanX[™] top layer gives Bergen a great scratch and wear resistance. Installation is easy, thanks to the Uniclic[®] click system.





EBELTOFT

A refined structure technology brings out the imperfections in natural stone with sharpness and clarity. Details like cracks and fossils set into the stone make the realistic look complete.



EBELTOFT L0353-05494 FLORAL CONCRETE





WHITE CHALK L0353-05487



FLORAL CONCRETE L0353-05494



CREAMY LIMESTONE L0353-05486



SOFT GREY CONCRETE L0353-05488



SMOKED BLUESTONE • L0353-05484



COLOUR MATCHING ACCESSORIES SEE PAGE 54

EBELTOFT

1200 × 396 × 8 MM | PREMIUM BEVEL* | 1,901 M²/PACK

Ebeltoft offers a modern, high-end look highlighted by the absence of grouting between

tiles. The subtle variations in gloss add character and reflect the light in a vivid, natural way to complete the exclusive impression.

Now you don't have to worry about the noise or hard feeling of a stone or ceramic floor anymore. Our Ebeltoft floors are comfortably smooth and warm to walk on.









DRAMMEN L0348-05016 ISLA OAK SKIRTING SFPSKCLICKPAINT126



OPTICAL BEVEL The optical bevel of Drammen, creates a subtle plank effect, yet keeps the overall impression calm.

> DRAMMEN L0348-05015 WHITE GLOOM OAK SKIRTING SFPSKCLICKPAINT126



WHITE GLOOM OAK • L0348-05015



SANDWAVE OAK • L0348-05014



CORNWALL OAK • L0348-05019



ISLA OAK • L0348-05016



DARTMOOR OAK • L0348-05020



CAPPUCCINO OAK • L0348-05018



RICARD OAK L0348-05017



BROWN LEATHERED OAK • L0348-05013



COLOUR MATCHING ACCESSORIES SEE PAGE 44



1200 × 190 × 8 MM | OPTICAL BEVEL* | 1,596 M²/PACK

Our Drammen floors have both practical advantages, as well as an appealing design. The discreet bevel of these floors brings calm to a room, whilst adding a natural plank look. With decors from subtle to rustic, light to dark as well as a high resistance to scratches and wear, these floors truly represent functional design.

With AquaSafe technology and a TitanX[™] protective top layer, Drammen floors are both water resistant and extremely durable.







WATERFRONT OAK L0370-04395



BEIGE SAND OAK • PRO L0270-04093 • L0370-04093



NATURAL BEIGE OAK • L0370-04390



PRO L0270-04394
 L0370-04394



POTTERY OAKL0370-05028



SOFT CABIN OAK L0370-05025



MISTY OAK • L0370-05024



RUSTIC VINEYARD OAK L0370-03366



ITALIAN WALNUT L0370-02136



HARMONY OAK • L0370-01459



CHOCOLATE OAK • L0370-08124



PREMIUM OAK • L0370-01831



SEA STACK OAK • L0370-05027



VINEYARD OAK • L0347-05023



NATURAL OAK

PRO L0270-01804

L0370-01804



COLOUR MATCHING ACCESSORIES SEE PAGE 44



1200 × 190 × 8 MM | NO BEVEL | 1,596 M²/PACK

Perstorp with its standard-sized planks without bevel creates a seamless, continuous effect in your room. The classic size makes the floor versatile to rooms of any size.

The designs of Perstorp have been strongly influenced by the Scandinavian heritage of Pergo, with soothing, clean oak patterns. The collection is named after the small village in Sweden where Pergo once invented laminate flooring.

The protective TitanX[™] top layer gives the floor high resistance to scratches and wear and thanks to AquaSafe the floor is water resistant and worry-free.

* For more info about the bevels, see page 56







IT ALL STARTS WITH THE FLOOR

IDEAS AND INSPIRATION FROM AN INTERIOR DESIGNER

We sat with Pella Hedeby, Swedish interior designer and stylist, to get tips on what to think about when you decorate your home. Pella has lots of experience in decorating private homes and commercial premises and is passionate about what materials you should choose and everything else about interior design, from flooring to colour combinations.

What are the main things you should think about, when decorating your home?

The bases are everything. If you have well-thought-out material choices that follow a common theme through your home, then you have a great base for the way you furnish. "Less is more" may be a bit of a tired expression, but it's so true. Put lots of thought into what you add. Often it doesn't take much to create that homely feeling. Less "things" make it easier to keep your house tidy and enjoy what you have.

What are the future trends of colours and colour combinations?

I have a restrained approach to trends. Whether it's colours, materials or things. Sure, I can be inspired by something new, but I always ask myself, "Is it something I could live with over time? Did I like this 10 years ago and will I like it after 10-20 years?"

Having said that we see more colour and playfulness in many places today. Together with a minimalist, strippeddown, toned-down expression. It's important to remember that we are all different. Some people constantly need new impressions and a lot of pulse to get energy. I belong to the group that takes in the smallest shade, filled with a streak of light, a scent and feeling in a texture. So I need to scale back and minimize things to experience balance and harmony.

In my world, materials and textures set the tone and feeling in a room. Then you can work with the smaller details.


Tone-in-tone or mixing your favourites. Like when you put together a bouquet of flowers, layering shapes and colours.

What things about flooring should you think about if you want to give a room extra space?

Lighter shades give you a more airy feeling. It's the same when you add colour to other surfaces. It reflects light and gives you that feeling of space.

Any rules about combining colour on floors and walls? When decorating a new home, or renovating from scratch, my tip is to always start with the floor. You lay a floor so it lasts a long time, slightly more long-lasting than the colour

"CHOOSE A FLOOR THAT LASTS OVER TIME"



of the walls. The floor forms a large part of the interior and the feeling in the room. The sense of style is set with the floor and the choice of skirtings should be in harmony with the architecture. A great way to put it all together is to create a mood board with samples of materials, colours and inspirational images.

Should flooring in different rooms have to match each other, or should I see each room as unique?

I think it's nice to think holistically and let one material be the base everywhere. But different rooms naturally have different functional requirements. So I would say that it's increasingly common to mix different types of floors based on function and focusing on sustainability.

What's the biggest mistake people make when choosing a new floor?

Many people start with colours and other INTERIOF materials and interior details, leaving the floor as a compromise. I suggest you turn that upside down. The main thing is to choose a floor that lasts over time. It's costly and time consuming to replace a floor, so choose what is the base of your home carefully.

Any thoughts regarding mixing different types of wood on floors and furniture?

Instead of mixing different types of wood flooring, I'd mix and match different types of wood on floors with other furnishings. For example, it's nice to mix furniture and

interior details with a vintage patina that contrast with the choice of materials. I think natural

In the choice of materials. I think natural material choices are always welcome elements that add a genuine feeling to any home. If there is a "rule", it's better that it's a complete, natural contrast than something that melts together – but doesn't really. Here you can balance the feeling that if a floor takes loads of space, you can add something to balance it. Like adding a rug and then furnishing with wooden furniture. Or working with wood in smaller details, a hook strip, a wooden bowl or the frames around, art on the wall...



PELLA HEDEBY



YOUR FLOOR - FINISHED IN STYLE

Choose from our wide range of accessories to give your interior that perfectly finished look and feel. From seamless transitions to stairs or walls, silent underlays to improve your comfort or a skirting that finishes off the room in style. Details make perfection.

UNDERLAYS

Make a great floor greater. Underlays increase walking comfort, improve your room's acoustics, avoid creaking noises, support the click system and protect floors from rising moisture. They can be combined with underfloor heating or cooling too.

SKIRTINGS

Finish the look with colour matching skirtings, or complete your interior style with one of the many paintable white shapes.

PROFILES

Hide those saw cuts and give your floor room to expand with profiles. Create a smooth transition with the colour matched Incizo® profile.

ALL YOU NEED TO INSTALL, FINISH AND MAINTAIN YOUR FLOOR

A hybrid floor is more than the planks you walk on. It's a complete home decor solution. That's why Pergo also offers a full line of accessories. Everything you need for trouble-free installation, finishing and maintenance.





1. UNDERLAYS

Enjoy walking on quiet floors without creaks? Choosing the right underlay can improve your living comfort significantly.



2. SKIRTINGS

Give your interior that stylish impression with skirtings that have the same look as the floor. You can also go for the white and paintable skirtings to match the colour of the wall.



3. EXPANSION PROFILES

Floors in connecting rooms melt together thanks to a colour matched expansion profile. Read about our Incizo® 5-in-1 solution on page 54.



4. ADAPTER & END PROFILES

An elegant way to make a transition when hybrid floors meet other surfaces. Use an end profile between hybrid floors and windows and an adapter profile between hybrid floor and lower floor surfaces. Available in our Incizo® 5-in-1 solution.



5. STAIR NOSES

Pergo's flooring is an excellent choice for staircases. Stair noses provide an elegant finish to each step. Various stair finishes are possible. Available in our Incizo® 5-in-1 solution.

UNDERLAYS

CHOOSE THE UNDERLAY THAT'S RIGHT FOR YOU.


1. Decide where you want to install the underlay. Our underlays give you excellent sound insulation.

Walking sound reduction shows you how much sound is reduced in the room.

Impact sound reduction indicates how much sound is reduced to the rooms below.

2. Check your subfloor: is it wood or concrete?

3. Take a knife to cut the rolls and use our Pergo tape (NETAPE50) to connect them.





FOAM UNDERLAY

WOOD SUBFLOORS Qualitative and budget-friendly underlay for rooms where there is less traffic. Compatible with underfloor heating. Foam underlay can be used in buildings certified with the Nordic Swan mark. Thickness 2 mm. 15 m²/roll

PGUDLFOAM15B

Walking sound reduction Impact sound reduction





SMART UNDERLAY WOOD SUBFLOORS 100% recyclable all-round underlay for rooms with frequent traffic. Compatible with underfloor heating. Smart underlay can be used in buildings certified with the Nordic Swan mark. Thickness 3 mm. 15 m²/pack.

00

PGUDLSMART15

Walking sound reduction	
Impact sound reduction	



FOAM+ UNDERLAY CONCRETE SUBFLOORS Qualitative and budget-friendly underlay for rooms where there is less traffic. It has an integrated vapour barrier with an overlap and tape strip.

Compatible with underfloor heating. Thickness 2 mm. 15 m²/roll.

PGUDLFOAMPLUS15

Walking sound reduction

Impact sound reduction

		~	
	/	×	
~	×	~	×
	040	60.	
×	X	×	

SMART+ UNDERLAY CONCRETE SUBFLOORS

100% recyclable all-round underlay for rooms with frequent traffic. This underlay has an integrated vapour barrier with an overlap and tape strip. Compatible with underfloor heating. Smart+ underlay can be used in buildings certified with the Nordic Swan mark. Thickness 3 mm. 15 m²/pack.

PGUDLSMARTPLUS15

Walking sound reduction

Impact sound reduction



SILENT WALK UNDERLAY**

WOOD AND CONCRETE SUBFLOORS. A strong, durable underlay that's perfect for rooms with heavy traffic such as your living room, hallway or kitchen. It offers optimal sound reduction and the highest efficiency for underfloor heating and cooling systems. It comes with an integrated vapour barrier to protect your floor against rising damp. Silent Walk is composed of renewable raw materials, such as plant-based oils and natural occurring fillers. Thickness 2 mm. 7 m²/roll.

PGUDLSW7

 $\bullet \bullet \bullet \bullet \circ$

Walking sound reduction	
Impact sound reduction	$\bullet \bullet \bullet \circ \circ$


*When installing the Silent Walk Underlay on concrete floors or on top floorheating, tape the edges of the underlay with a damp-proof tape (NETAPE50). Don't do this when installing on wooden subfloors. ** Cradle to Cradle Certified® products are awarded certification based upon their performance across five critical areas of sustainability: Material health, Product Circularity, Clean Air & Climate Protection, Water & Soil Stewardship and Social Fairness.

 $\bullet \bullet \bullet \circ \circ$

SKIRTINGS FOR A PERFECT FINISH

When it comes to hybrid flooring, beauty really is in the details. What would the new living room floor be without the skirtings to match?

COLOUR MATCHED SKIRTINGS





COLOUR MATCHED SCOTIA 2400 × 17 × 17 mm PGSCOT(-)

COLOUR MATCHED STANDARD SKIRTING 2400 × 12 × 58 mm PGSK(-)



COLOUR MATCHED PARQUET SKIRTING 2400 × 14 × 77 mm PGPSK(-)



For full article number, scan or go to pergo.com

WHITE SKIRTINGS



WHITE SMALL SKIRTING



1260 × 12 × 50 mm SFSKCLICKWHITE126

2400 × 12 × 50 mm SFSKCLICKWHITE240





WHITE MEDIUM SKIRTING

CLICKABLE

1260 × 12 × 70 mm SFPSKCLICKWHITE126

2400 × 12 × 70 mm SFPSKCLICKWHITE240





WHITE LARGE SKIRTING

CLICKABLE


1260 × 14 × 100 mm SFTSKCLICKWHITE126

2400 × 14 × 100 mm SFTSKCLICKWHITE240





PAINTABLE SKIRTINGS





PAINTABLE SMALL SKIRTING



2400 × 17 × 17 mm PGSCOTPAINT

STANDARD 2400 × 12 × 58 mm PGSKPAINT

CLICKABLE

1260 × 12 × 50 mm SFSKCLICKPAINT126

2400 × 12 × 50 mm SFSKCLICKPAINT240



WATERPROOF

2400 × 13 × 58 mm PGHSK58PAINT





PAINTABLE MEDIUM

SKIRTING

STANDARD

PGPSKPAINT

CLICKABLE

2400 × 14 × 77 mm

1260 × 12 × 70 mm

2400 × 12 × 70 mm

SFPSKCLICKPAINT126

SFPSKCLICKPAINT240

2400 × 15 × 80 mm PGHSK80PAINT





SKIRTING



PAINTABLE LARGE



PAINTABLE COVER SKIRTING

STANDARD

2400 × 16 × 129 mm PGISKRCOVER

CLICKABLE

1260 × 14 × 100 mm SFTSKCLICKPAINT126

2400 × 14 × 100 mm SFTSKCLICKPAINT240



Our new invention of clickable skirtings is made with a mission, to make installing smoother and the finish seamless.

EASY TO INSTALL

Thanks to our internally developed Uniclic® system skirting installation has never been easier and quicker. No tools needed, just click and go.

SEAMLESS FINISH

The ingenious design ensures the joints of your skirtings will meet seamlessly without any unsightly gaps.

MANY CHOICES

The skirtings come in a variety of lengths and heights to fit all needs.



WATER RESISTANCE MADE EASY

Installing a water resistant floor is really easy. Follow the steps below and get your hybrid engineered floor ready for splashes, damp and the kids' indoor water games.

THREE STEPS TO GIVE YOUR FLOOR A WATERTIGHT FINISH

1. FOAMSTRIP 20 × 1 m × Ø 10 mm An elastic filler for gaps around the floor perimeter. NEFOAMSTRIP20

2. AQUA SEALANT310 mlTransparent silicone to combine with the Foamstrip for a watertight finish of your floor. One tube seals 15 m.

PGKITTRANSP

3. HYDROSTRIP
15 m
Transparent strip for a watertight finish of your skirting.
NEHSTRIPSK15 (for standard skirtings)
NEHSTRIPSCOTPSK15 (for scotia & parquet skirtings)





5 PERFECT FINISHES IN 1 SINGLE PRODUCT

Made from wear and scratch resistant hybrid engineered floors, Incizo®-patented profiles make the perfect match for your floor. An all-in-one solution that provides a seamless result.

Simply cut the profile to the shape you need with the included knife. Suitable for flooring heights 7 – 10 mm.



THE INCIZO® PROFILE


For full article number, go to pergo.com

2150 × 48 × 13 mm

PGINCP(-)



EXPANSION PROFILE From hybrid floors to hybrid floors.



END PROFILE Finishing up to threshold, sliding doors, etc.



ADAPTER PROFILE From hybrid floors to ceramic, vinyl or linoleum.



TRANSITION PROFILE From hybrid floors to carpet.



STAIR NOSE Use at the top of the stairs or as you step down into a room.



STAIR NOSE, FLUSH For a flush finish on stair treads.

For full article number, go to pergo.com







THE INCIZO® SUBPROFILE 2150 mm Is required for stair application and has to be ordered separately.

NEINCPBASE(-) For full article number, go to pergo.com



NEW METAL PROFILES

Slim and elegant profiles in wear and scratch resistant aluminium to finish off expansion gaps or staircases.

AVAILABLE IN 5 COLOURS:





ADAPTER PROFILE 2000 × 40 × 10 mm To cover the expansion gap between a higher and a lower floor. Surface: aluminium.

SFADPSILV | SFADPCOFF | SFADPCLAY | SFADPCHAM | SFADPBLACK



EXPANSION PROFILE 2000 × 31 × 10 mm To cover the expansion gap between two floors of the same height. Surface: aluminium.

SFEXPSILV | SFEXPCOFF | SFEXPCLAY | SFEXPCHAM | SFEXPBLACK



END PROFILE 2000 × 21 × 10 mm To cover the expansion gap between floor and e.g. carpet, wall, window or threshold. Surface: aluminium.

SFENPSILV | SFENPCOFF | SFENPCLAY | SFENPCHAM | SFENPBLACK

.....

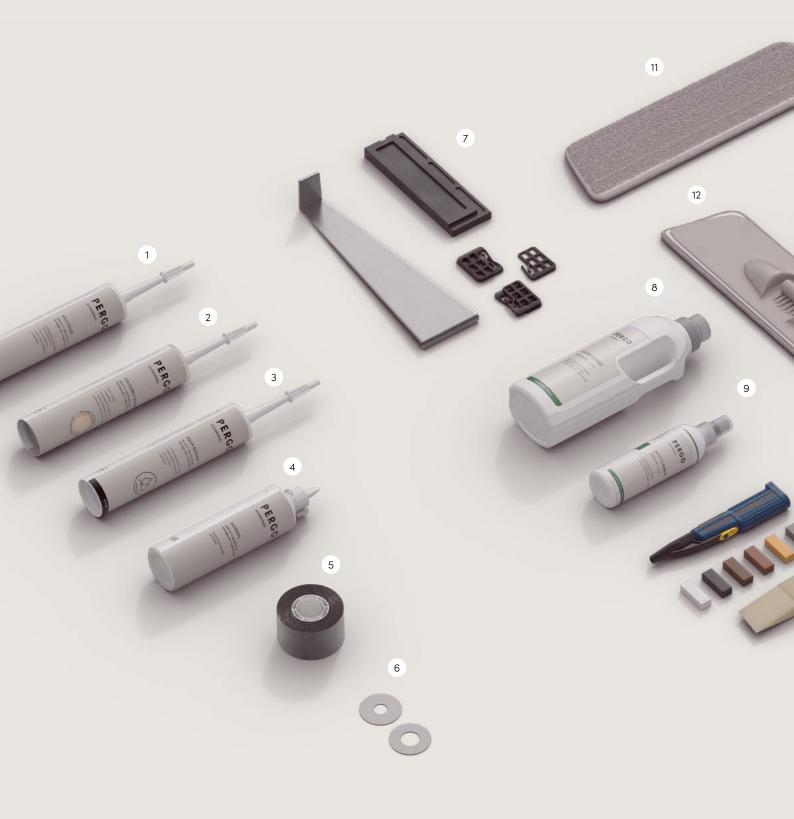


MULTIFUNCTIONAL PROFILE SILVER 1860 × 47 × 16 mm Expansion profile and adapter in one. Suitable for height differences of 0–12,3 mm. Height: 10 mm (uninstalled). Aluminium.

PGPRSILV

A TOTAL FLOOR SOLUTION

Pergo hybrid flooring is well known for being easy to install. Naturally, we have all the accessories you need to do the job with ease and to keep your floor in perfect condition.





MULTIGLUE 290 ml This multifunctional glue is your trusted companion while installing all Pergo accessories, whether it's skirtings or profiles - this glue is the perfect match, one tube for 15 running metres of skirtings.

PGGLUE290

2

COLOURED SEALANT 310 ml Acrylic-based paste for a beautiful finish between skirtings and walls. Available in 14 different colours. One tube for 15 running metres.

PGKIT(-)B For full article number, go to pergo.com

3

092

AQUA SEALANT

310 ml Transparant silicone to use on top of the Foamstrip for a watertight finish of your floor. This is necessary to take advantage of our water resistance warranty. One tube for 15 running metres.

PGKITTRANSP

4

SAFESEAL 500 ml Sealant for extra moisture protection of laminate floors that are not water resistant. PGSEAL500

5

10

ADHESIVE TAPE 50 m × 5 cm Self-adhesive aluminium tape that easily attaches your underlay for a moisture resistant installation.

NETAPE50

6

PIPE COVERS 2 pc / pack These stainless steel covers finish your pipes and heating elements neatly.

Inner diameter: 18 mm. Outer diameter: 54 mm. PGPCINOX18

Inner diameter: 22 mm. Outer diameter: 54 mm. PGPCINOX22



INSTALLATION SET

Installation set that contains a tapping block, a metal crowbar and 20 spacers to quickly install your floor without damaging it.

PGTOOLA



11

FLOOR CLEANER

This product thoroughly cleanses your floor, protects the surface and helps preserve its original appearance. It's biodegradable which makes it a truly sustainable choice. Floor cleaner has been specifically developed for Pergo floors. PGCLEANECO1000

9

SPOT CLEANER 250 ml This product removes even the most persistent stains, such as those from permanent markers, paint, red wine, kitchen spills and more. Spot cleaner has been specifically developed for Pergo floors.

PGSPOTCLEAN

10

REPAIR KIT A quick and easy way to repair damaged planks in colours that match your Pergo floor. Contains 1 melting knife, 1 comb and 7 wax blocks. For more information on how to mix colours visit pergo.com.

PGREPAIR

11

CLEANING MOP Microfibre mop washable up to 60 °C. Compatible with the Pergo Cleaning kit. PGSPRAYMOP

12

CLEANING KIT

Pergo Cleaning Kit includes everything you need for simple, effective and gentle cleansing of your Pergo floor. The kit includes: Floor mop including a refillable water tank, a reusable and washable microfiber mop and a bottle of Floor Cleaner 1L.

PGSPRAYKIT

TOUGH FLOOR OR EVEN TOUGHER FLOOR – GO **PRO**

Even if all Pergo hybrid floors are more durable than most, there might be areas which need that extra strength. In that case Pergo hybrid floor is available as a Pro collection.



1. SUPERIOR WEAR AND SCRATCH RESISTANCE LAYER

2. EVERLASTING DECOR

3. HIGH-PERFORMING HDF CORE

4. BACK STABILISER



SUPERIOR DURABILITY For all-round medium use. Lifetime warranty*.



PRO: OUTSTANDING DURABILITY For areas with heavy use. Lifetime warranty.

* Local exceptions may apply. For more info, visit pergo.com

DO YOU PREFER A FLOOR WITH OR WITHOUT BEVELS?



PREMIUM BEVEL

The bevel of the Pergo Sensation hybrid floors is our highest-quality bevel, enhancing both the appearance and functionality of the floor, unlike anything you have seen before.

The wood pattern extends down into the bevel, creating a seamless, natural look. The bevel also features a superior coating, providing excellent water resistance.



OPTICAL BEVEL

The floor collections with an optical bevel (Drammen) create the illusion of a small bevel, an effect that appears either distinct or subtle depending on the viewing angle.



NO BEVEL

The floor collections without a bevel (Perstorp, Espoo) provide a smooth, continuous surface that is easy to clean.



THE PERFECT RESULT IS JUST A CLICK AWAY

WATCH STEP-BY-STEP VIDEOS ON PERGO.COM TO GUIDE YOU THROUGH THE WHOLE INSTALLATION PROCESS



TRY FLOORLAB

SEE HOW A FLOOR CAN CHANGE THE APPEARANCE OF YOUR HOME JUST BY UPLOADING A PHOTO.













Product images may differ from actual product. The availability of products, or the products themselves, may change at any time without notice. With reservation for errors. Contents © 2025 by Unilin bv – division flooring. All Rights Reserved. The contents of this brochure may not be reproduced in whole or in part without prior written permission from the publisher. For consumer questions and retailers visit pergo.com.

Pergo is a quality product produced by UNILIN BV, division flooring, Ooigemstraat 3, 8710 Wielsbeke, Belgium

